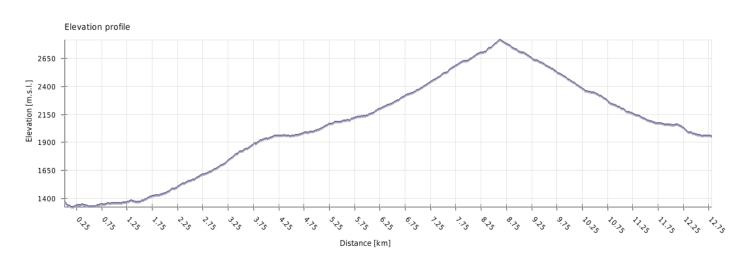
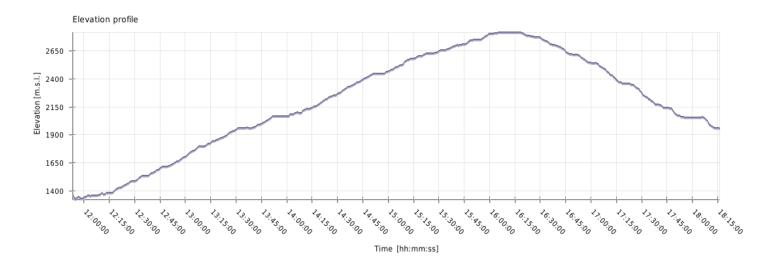
# From 2011-6-24T9:53:13Z to 2011-6-24T16:16:10Z

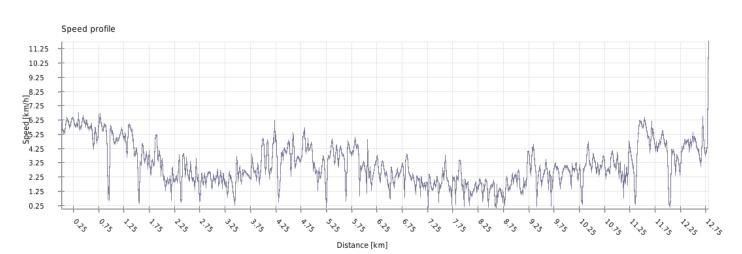
## Elevation

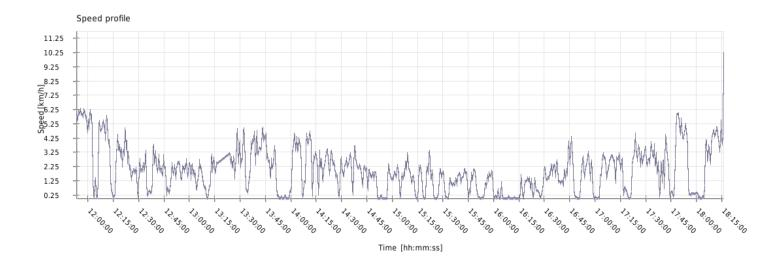




Minimum elevation:	1323 m.s.l.
Maximum elevation:	2815 m.s.l.
Average elevation:	2204.3 m.s.l.
Maximum difference:	1492 m
Total climbing:	1669 m
Total descent:	1094 m
Start elevation:	1378.3 m.s.l.
End elevation:	1953 m.s.l.
Final balance:	574.7 m

### Speed



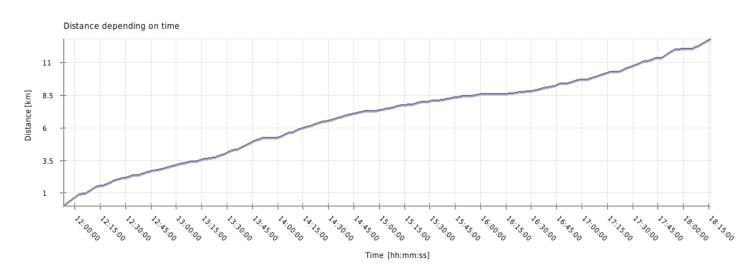


Minimum speed:	0 km/h
Maximum speed:	11.7 km/h
Average climbing speed :	5 km/h
Average descent speed :	5.2 km/h
Average flat speed:	4.8 km/h
Average speed:	5 km/h

### Time

Date of track:	24.6.2011
Start time:	11:53:13
End time:	18:16:10
Total track time:	6h 22m 57s
Climbing time:	1h 52m 31s
Descent time:	1h 04m 26s
Flat time:	3h 26m 00s

#### Distance



Total flat distance:	12.1 km
Total real distance:	12.8 km
Climbing distance:	5 km
Descent distance:	3.6 km
Flat distance:	4.2 km